ASSURED Ø

1-800-899-0553 assured **automation**.com

D10 Series

Positive Displacement Water Meters





Installation, Operation, & Maintenance Manual



Scan for more product information Doc. AA-D10-IOM-2020.06.08

ASSURED Ø

1. General Information:

D10 lead-free water meters use the internationally accepted nutating disc, positive diaplacement principle. A gear train drives the register totalizer dials and register. Ready for addition of a pulse output (see pulse output details).

2. Specifications:

Materials:

Body & flanges: Lead free brass Internals: Engineered thermoplastic Magnet: Alnico

Maximum Pressure: 150 PSIG

Maximum Temperature: 120°F

Accuracy: 1.5%

Sensor: dry contact reed switch

Pulse Output Rate: 1 pulse per gallon

Maximum Current: 10mA

Maximum Voltage: 24VAC/DC

Cable Length: 4 ft. (max. run up to 5000 ft.)

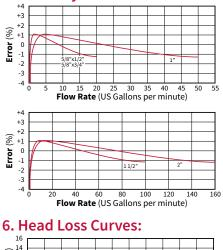
3. Installation:

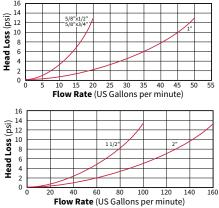
- 1. Thoroughly flush the service line upstream of the meter to remove dirt and debris. We recommend installing a strainer upstream of the meter if water quality is poor.
- 2. The meter can be installed in horizontal, vertical or inclined position. Make sure that the direction of flow follows the arrow cast on the meter body.
- **3.** Slowly open any upstream valves to prevent damage to the meter.

4. Calibration:

New meters are factory tested to meet the AWWA C-700 meter accuracy specification.

5. Accuracy Curves:





7. Pulse Output:

The pulse output is a simple dry contact reed switch. To use the pulse output, the 2 wires from the cable must be hooked up to the proper terminals of your PLC, HMI, or simple pulse counter. Polarity does not matter for these wires. If you are using the Assured Automation KAL-DO6 pulse counter, the terminals to use are #2 and #6.

Available pulse rates of 1 pulse per gallon (-R/1P) or 1 pulse per 10 gallons (-R/10G) on all sizes.

8. Approvals and Certifications:

- Meets NSF 61 Annex G standards
- Conforms to AWWA-C700

Model	Size	High Flow	Cont. Flow	Low Flow	Normal Flow
D10-NSF-050	1/2"	20	15	1/8	1-20
D10-NSF-075	3/4"	20	15	1/8	1-20
D10-NSF-100	1"	50	25	1/4	3-50
D10-NSF-150	1 1/2"	100	50	1 1/2	5-100
D10-NSF-200	2"	160	80	2	8-160

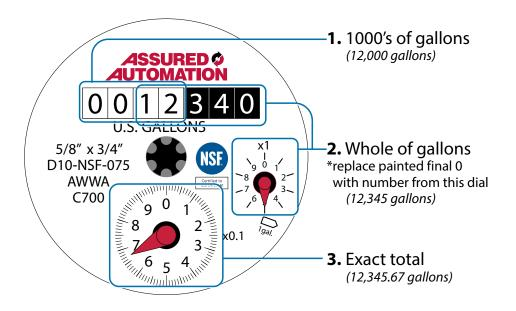
9. Flow Ranges:

10. Reading the Meter:

1. First read the numbers from the white dials on the register. That is thousands of gallons, which is typically the units that the water utility companies by.

2. For greater accuracy, down to full gallons, add digits from the black reels and replace the painted on final digit (0) which is static, with the number from the smaller dial on the face (x1). If that needle is between two numbers, use the lower number

3. For exact accuracy, add a decimal point followed by the number from the large dial (x0.1). If that needle is in-between two numbers, use the lower number, and if desired include the 100ths which are indicated by each small tick-mark on that dial. 1/100th of a gallon is a 1.28 ounces.



ASSURED ©

11. Parts & Accessories:

Flange Kits: (for 1 1/2" & 2" meters)



Two flanges (NPT threaded for connection to pipe) and two gaskets

WMNLD-F-150 = Flange kit for 1 1/2" meters WMNLD-F-200 = Flange kit for 2" meters

Check Valves:



C112CVLFN = 1/2" D112CVLFN = 3/4" E112CVLFN = 1" G112CVLFN = 1 1/2" H112CVLFN = 2"

Lead free brass check valves are available to prevent reverse flow through meter. Reverse flow will deduct from the meter's total. The use of a check valve will also prevent the meter and upstream water from being contaminated by debris or additives like fertilizer that get added downstream from the meter.

Garden Hose Adapters: (set)



One NPT Female x Male Garden Hose Thread One NPT Female x Female Garden Hose Thread

WMGHA050 = Adapter set for 1/2" meters **WMGHA075** = Adapter set for 3/4" meters

Digital Display with Reset:



Add a remote digital display that can be reset to simplify reading. Simply attach the 2 wires from the meters pulse output to terminals #2 and #6 on the display.

KAL-D06 = digital display only (for panel mount) **KAL-D06-DIN32-ENC** = display in weatherproof enclosure

12. Warranty:

D10 water meters are warranted to perform to AWWA new meter accuracy standards, and for twelve months from the shipment date will be free from defects in materials and workmanship. If a meter fails to perform as warranted, Assured Automation will repair it free of charge subject to the terms of this warranty. Assured Automation's liability under this performance warranty is expressly limited to the repair or replacement of the meter upon the customer's returning the complete meter prepaid to:

Assured Automation 263 Cox Street Roselle, NJ 07203

This performance guarantee is not applicable to meters which have been damaged by aggressive water conditions, foreign matter in media, misapplication, willful misconduct, negligence, vandalism, act of God, improper installation, frost/freeze damage or using the meter outside of its specific operating parameters (especially temperature and flow ranges). In no event shall Assured Automation be liable for incidental or consequencial damages of any kind, including but not limited to loss of profits or revenue, loss of use, cost of capital, cost of substitute equipment, facilities or services, downtime costs, delays and claims of customers of the customer or other third parties.